**Science Together** 



P 6.1L

AS 6.1L

# AZURA® Analytical HPLC/UHPLC

Stay flexible regarding flow rates and upgrade options



# Let your application define your system solution.

In HPLC, components of a mixture are carried migration rates among the sample components. phase and separation is based on differences in only the method but also the HPLC system.

through the stationary phase by the flow of a mobile Therefore, the nature of your analytes defines not

Main characteristics of the analytes:

MOLECULAR WEIGHT defines the pore size of the stationary phase.

**SOLUBILITY** defines the HPLC mode, chemistry of stationary phase and eluent.

**CONCENTRATION AND MATRIX** defines the detection parameters and column dimensions.

The solubility of your analytes defines the HPLC mode. The elutropic series defines the solvent strength for the most often used chromatography modes normal phase and reversed phase.



## Most common HPLC modes

HPLC mode	Mobile phase	Stationary phase	Analytes
Separation of small molec	<b>cules</b> (up to 2000 [	Da)	
Reversed Phase RP (<200 Å)	Polar (e.g. mixtures from water and acetonitrile)	Nonpolar (e.g. C18)	Mid-polar - mid-nonpolar soluble in polar and aqueous solvents
Normal Phase NP	Nonpolar (e.g. heptan)	Polar (e.g. SiOH)	Nonpolar soluble in nonpolar solvents, insoluble in water
Hydrophilic Interaction Liquid Chromatography HILIC	Polar organic sol- vents + water Water layer betwee and mobile		hydrophilic and highly polar not retained by RP
Separation of biomolecul	<b>es</b> (larger than 200	)0 Da)	
Wide Pore Reversed phase RP (>200 Å)	Polar	Nonpolar	Mid-polar - mid-nonpolar soluble in polar and aqueous solvents
Polymer gel based station	nary phases		
Ion Exclusion & Ligand exchange	Water, acidic water	Organic resin with charged groups	Sugars, organic acids, alcohols

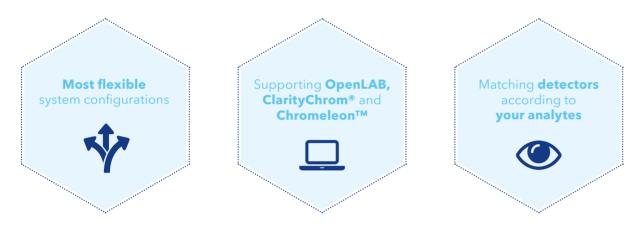
HPLC mode	Mobile phase	Stationary phase	Analytes
Separation of small molec	<b>cules</b> (up to 2000 [	Da)	
Reversed Phase RP (<200 Å)	Polar (e.g. mixtures from water and acetonitrile)	Nonpolar (e.g. C18)	Mid-polar - mid-nonpolar soluble in polar and aqueous solvents
Normal Phase NP	Nonpolar (e.g. heptan)	Polar (e.g. SiOH)	Nonpolar soluble in nonpolar solvents, insoluble in water
Hydrophilic Interaction Liquid Chromatography HILIC	Polar organic sol- vents + water Water layer betwee and mobile		hydrophilic and highly polar not retained by RP
Separation of biomolecul	<b>es</b> (larger than 200	)0 Da)	
Wide Pore Reversed phase RP (>200 Å)	Polar	Nonpolar	Mid-polar - mid-nonpolar soluble in polar and aqueous solvents
Polymer gel based statior	nary phases		
Ion Exclusion & Ligand exchange	Water, acidic water	Organic resin with charged groups	Sugars, organic acids, alcohols

# **AZURA®** Analytical HPLC/UHPLC

## Efficient and adaptable to your needs

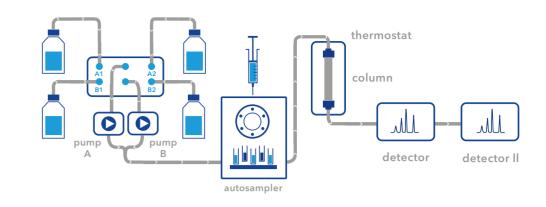
The analytical HPLC and UHPLC systems of the tool to overcome your analytical challenges. KNAUER AZURA liquid chromatography instruments are designed to support and facilitate your work. Whether doing routine analysis or demanding separation tasks, AZURA systems are the right

Choose between different gradient forming technologies and maximum flow rates to find the best configuration for your task.




## **Features**

- Isocratic binary high pressure gradient (HPG) or quaternary low pressure gradient (LPG) pump
- Pump heads allowing flow rates up to 10 ml/min at 700 bar or 1000 bar up to 2 ml/min
- Autosampler with 0.1 µl sample aspiration at max. 1240 bar with zero sample loss
- Choice of highly sensitive UVD, MWD, DAD, or RID detectors with intelligent temperature control
- Wide range of flow cells available, including remote cells
- Finger-tight high pressure stainless steel capillary connections "K-Connect"
- Extensive safety features such as leak management and sensors
- Frontal access of detector lamp and pump head for easy maintenance




SAMPLE
INJECTION

Eluent delivery o A choice of pumps available in different flow rates and pressure ratings (see page 6)



Injection modules o Automatic or manual injection (see page 8)

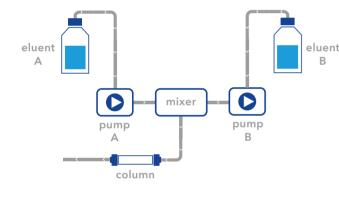


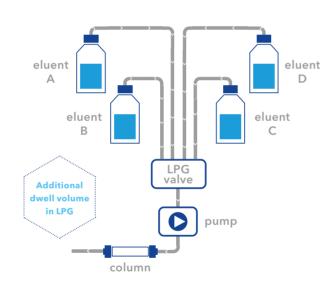
#### **COLUMN SELECTION &** DETECTION THERMOSTAT

# **Gradient HPLC**

Advantages and disadvantages of HPG and LPG

HPG (Binary HPG pump)	LPG (Quaternary LPG pump)
Small gradient delay volume	Higher gradient delay volume
Fast methods	For classical HPLC methods: no difference For UHPLC: slower gradients
Only binary gradients possible	Ternary and quaternary gradients possible
2 pumps that have to be maintained	Only 1 pump, but shorter maintainance intervalls because of higher usage





## The dwell volume

The dwell volume is responsible for the time delay for a gradient. By definition it is the volume of a gradient HPLC system between the mixing chamber and the column inlet. It is typically higher in LPG systems caused by the setup of the pump. Therewith, gradients are faster with HPG systems.

## Whether an LPG or an HPG pump is recommended highly depends on the user's pref-

erences. Only if very fast UHPLC gradients are need-

ed, an HPG will be recommended. If a quaternary gradient is inevitable, an LPG pump has to be applied.

In any other case: The user decides!

# **AZURA® Pump P 6.1L**

Choose your HPLC pump according to your application's needs. Gradient formation, mixer size and pulsation compensation will have an extensive influence.

Choose between pump heads with a maximum flow rate of 10 ml/min and 700 bar back pressure,

• AZURA® pump filter protects the column from contamination.



#### **AZURA®** mixer

P 6.1L

Highly efficient microfluidic solvent mixer combines high mixing performance with a low dead volume. The user-changeable mixer is available in different volumes  $(50/100/200 \ \mu$ l) allowing best possible adaption to any application.



or pump heads with a flow rate of 5 ml/min and 1000 bar backpressure. Special pump heads for normal phase applications will help to deliver robustly even demanding eluents like heptane or hexane. Pumps without a degasser offer a cost effective alternative.

#### **o** Piston seal wash

will clean the back piston space for longer seal life.

۰O

#### **Solvent selection valve**

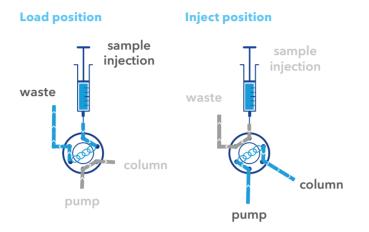
is integrated in every binary HPG pump. Each channel can be used with two different solvents.

 Multi-proportioning valve will precisely blend up to 4 eluents.

# **Sample injection**

## Principle of manual injection

Manual injection valves are the most cost-effective option to introduce samples. Normally, valves with 6 ports and 2 positions - for loading and injection - are used. In the load position a sample loop is filled with sample while the system is equilibrating. When turning to the inject position, the sample loop is switched to the high pressure part of the HPLC system. The flow delivered by the pump flows through the loop and feeds the sample onto the column.





KNAUER valves feature a wide back pressure range of up to 1200 bar with a 0.3 mm bore size. All valves can be equipped with an automatic valve drive. In addition, an integration into the assistant module housing AZURA ASM 2.1L is possible. For automated injection of numerous samples, we recommend to use the autosampler AS 6.1L. The injection principle - based on a valve and a sample loop - is similar, but the AS 6.1L additionally features several injection modes as described below.


## Injection modes of the autosampler AS 6.1L

Device	Key features		
Full loop	<ul> <li>Sample loop is completely filled with the sample.</li> <li>Maximum possible reproducibility but not the maximum accuracy is achieved as the specified sample loop volume may deviate by 10 %.</li> <li>Maximum injection volume equals the loop volume.</li> <li>Sample loss caused by the need of overfilling of the loop.</li> </ul>		
Partial loop	<ul> <li>Sample loop is filled with both sample and mobile solvent.</li> <li>High precision of the sample volume with minimal loss of sample</li> <li>Maximum injection volume equals 50 % of the loop volume</li> <li>Sample loss per injection equals the adjusted flush volume of the needle tubing.</li> </ul>		
Microliter pick-up	<ul> <li>Sample loop is filled with a very small amount of sample and transport liquid or wash solution (mobile phase).</li> <li>Very high precision</li> <li>No loss of sample</li> </ul>		

# **Autosampler AS 6.1L** for automated injection

The AZURA Autosampler AS 6.1L is a high precision device available for a maximum back pressure of 1 240 bar. This autosampler can inject from up to 768 positions when equipped with microtiter plates or from up to 108 standard 2 ml sample vials. The AS 6.1L is equipped with an ILD<sup>™</sup> valve, consisting of a rotor-stator combination with a central port for depressurizing the sample loop before receiving the sample. This way, the sample is not diluted with solvent. The AS 6.1L is available in two analytical version for 700 and 1240 bar, respectively. In addition, also a biocompatible version and one for preparative purposes is available.

- Up to 1240 bar (700 bar)
- Optional cool/heat function (4 40 °C)
- 0.1 µl 10000 µl (depending on configuration) sample injection volume
- Up to 768 samples (microtiter plates) or 108 standard vials
- Intermediate Loop Decompression ILD™




Rack for 108 standard 2 ml vials



#### Most important factors in injection

are precision, accuracy and carryover. They are effected by the injection technique and equipment and in case of manual injection also by the user.



The Integrated Intermediate Loop decompression valve reduces sample dilution and increases measurement reproducibility.

9

# **Column tempering** and switching

## **Column Thermostat CT 2.1**

The AZURA CT 2.1 is a forced air column thermostat capable of heating or cooling from 5 to 85 °C. The powerful fan and robust peltier element keep the column at a very stable temperature, thus allowing reproducible analysis results.

## Be flexible with KNAUER valves

KNAUER valves are designed for a wide range of chromatographic applications. Flexibility is provided by choice of different materials and sizes as well as drivers for various software packages.



• Wide space. easy handling Up to 6 columns with maximum o 300 mm length Columns up to 16 mm ID Cooling and heating from o 5 - 85 °C

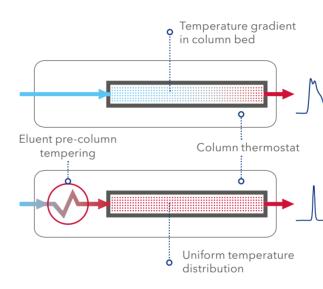
 Valves are driven either manually or automatically through a valve drive.

> Column thermostats are an essential part of each HPLC system since most HPLC separation parameters are temperature-sensitive. Hence, the control of the column temperature is one of the most important prerequisites for reproducible results in HPLC.

## **Eluent pre-column tempering**

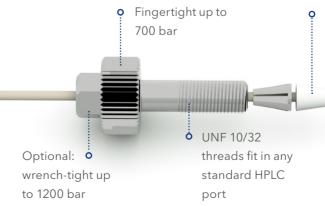
When running HPLC at temperatures above 40 °C, a significant temperature gradient within the column is always present when mobile phase preheating is not applied in air-conditioned laboratories.

This device will converge solvent temperature with column temperature before entering the column and will therefore reduce temperature gradients within the column.



## **K-Connect fittings and capillaries**

Flexible capillaries and finger-tight connections provide easy handling while ensuring high pressure stability. Precision manufactured surfaces and edges significantly enhance fluid transfer.



The Eluent pre-heating cartridge can easily be retrofitted to the oven chamber o. of the CT 2.1 by any enduser by just connecting 2 screws.

> Eluent pre-heating cartridge for CT 2.1

> > Available with 0.10 or 0.18 mm inner diameter (5 μl/18 μl inner volume)

#### **Rule of thumb**

For flow rates higher than 500 µl/min or temperatures above 50°C, the use of a pre-heating cartridge is recommended.

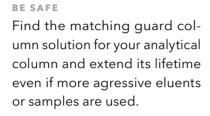
Adjusts on a column port	-	K-Connect 1/32" flexible capil- laries with 1/16" fitting sleeves are available in different inner diameters:
	0.10 mm ID 🕨	
	0.18 mm	ID
	0.45	mm ID 🕳 💼 💼
	n any capillary 1/16″ OD	

# Columns for HPLC and UHPLC



#### STAY FLEXIBLE

Any commercially available standard HPLC column can be used in an AZURA analytical system. KNAUER HPLC columns are compatible with any LC sys-



#### FIND YOUR PERFECT MATCH

We offer a wide range of stationary phases for nearly every application field.

tem.



#### MAKE IT SIMPLE

Easiest up- and downscaling with the same selectivity in many different particle- and column dimensions as well as pressure ranges.



## Which column dimensions are recommend?

While the stationary phase always depends on the application, the recommended column dimensions are mainly dependent on the pump integrated in your AZURA analytical system:

Analysis		Typical column dimensions	$( \mathbf{f} )$
Classical HPLC	P 6.1L 700 bar	250 x 4 mm ID / 250 x 4.6 mm ID, 5 μm	Smaller column
HPLC Plus	P 6.1L 700 bar	150 x 3 mm ID, 3 μm	dimensions = Shorter analysis time
UHPLC	P 6.1L 1000 bar	100 x 2 mm ID, 2 μm	= Higher back pressure and performance



Inner diameter of the analytical column	Recommended safety solution
2 mm	UHPLC precolum filter
3 - 4.6 mm, KNAUER Vertex III column hardware	Integrated precc umn
3 - 4.6 mm, any column hardware	External precol- umn cartridge ar holder
8 mm	External precol- umn

analytical column, but especially when:

- Agressive eluents are used.
- Injected samples are dirty.
- Not only standards but different samples are analyzed.

Y	

l	Advantages
nn	Minimized dead volume via sintermetal filter instead of a packed precolumn cartridge, easy exchange.
ol-	Low dead volume because no capillary is used between analytical column and precol- umn. Can easily be installed later on any KNAUER Vertex III column without a precolumn.
nd	Precolumn can easily be flushed in reversed flow for cleaning.
	High capacity for analytical and semi- pre- parative purposes, easy cleaning by flushing in reversed flow.

## A guard column system is always recommended to protect the valuable



An integrated precolumn can be exchanged very easily by the user.

## **AZURA®** Analytical HPLC

## HPLC/UHPLC of small molecules: Silica based phases: Eurospher II

Modification	USP code
C18 P	L1
C18 H	L1
C18	L1
C18 A	L1
Phenyl	L11
C8	L7
C8 A	L7
C4	L26
NH₂	L8
CN	L10
HILIC	-
Diol	L20
Si	L3
	•••••••••••••••••••••••••••••••••••••••

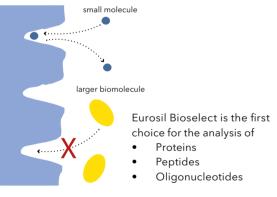
## Highest flexibility

13 different modifications are available for a wide range of small molecule applications (< 2000 Da)

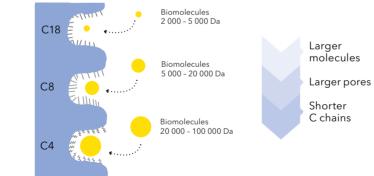
- Reversed phase mode for samples, soluble in water and water/organic solvent mixes
- Normal phase mode for water insoluble samples •
- HILIC mode for highly polar and water soluble samples that are not retained by RP chromatography
- Ion pair chromatography for acids and bases that are poorly retained in RP mode

## KNAUER columns for the determination of biomolecules: **Eurosil Bioselect**

Why do I need wide pores?



Which modification should I choose?



## HPLC of sugars, organic acids and alcohols: Eurokat

A complex separation consisting of ligand exchange, ion exclusion, ion exchange, size exclusion and partition mechanisms. Based on a sul-

Н	Sugars, organic acids and alcohols
PB, Ca	Small carbohydrates (mono- and disasccharides)
Na	Sugar oligomers (up to DP 8)

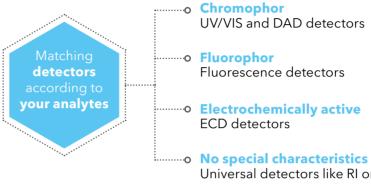
fonated cross-linked styrenedivinylbenzene copolymer, 4 ionic forms are available for special applications:

> Eurokat is ideal for the **organic** solvent free analysis of:

- Fruit beverages
- Soft drinks
- Wine
- Beer
- Fermentation broths

# Detection

When do I use which detector? The detection technique depends on the characteristics of the analyte.

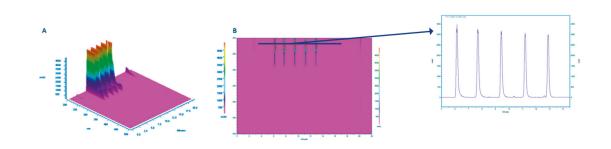


## Variable or multiple wavelength detectors (MWD or VWD)

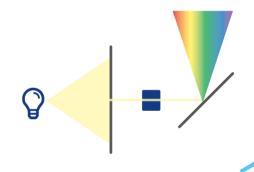
Classical UV detectors record 2D data as a chromatogram. These devices are called VWD or MWD. Nevertheless, 3D-like measurements can be done by scanning the wavelength range. VWD or MWD detectors cannot record 3D data over the whole analysis time but just in programmed time frames.

## Diode array detectors (DAD or PDA)

Devices called DAD or PDA detectors are able to record 3D data in addition to the 2D data over the whole analysis time.



Universal detectors like RI or ELSD



3D data means that full UV spectra are measured and these spectra are plotted over the whole time. This is useful for unknown analytes or target compounds with different UV characteristics. Additionally 2D chromatograms can be extracted from 3D-data at any wavelength.

## **Special detection** Highly sensitive and specialized detectors

Fluorescence detection

These detectors allow to develop highly selective methods with sensitivities three to six orders of magnitude greater than UV detection.

- + Very sensitive method
- + Easy handling
- Only for fluorescent molecules



## Electrochemical detection

Very sensitive, selective detection of oxidizable/reducable compounds. In amperometric electrochemical detection the electrical current is measured resulting from oxidation or reduction reactions.

- + Very sensitive method
- + Lowest LODs
- Only for special applications
- Handling is not for beginners

## **Universal detection**

## Refractive index detection (RI)

RI detection is a cost-effective solution for the analysis of sugars, polymers, surfactants and other compounds that do not contain a chromophore. These detectors measure the ability of analyte molecules to bend or refract light.

Normal

- + UV absorbing solvents usable
- + Very price attractive
- + Easy to use

- No gradient elution

Evaporative light scattering detection (ELSD) As an universal detector, an ELSD offers numerous possibilities for

detecting substances that have few or no chromophores. Since

the eluents are evaporated, the use of non-UV-compatible solvents

poses no problems and the ELSD is gradient compatible.

- Comparably low sensitivity

+ Gradient elution possible

+ Comparably high sensitivity

# Incident light

Scattered light

- Comparably cost-intensive
- Very clean solvents needed
- Nitrogen source needed
- Not suitable for volatile compounds

## Sensitive UV/VIS detectors

Choose between single variable wavelength, multiple variable wavelength and 3D diode array detectors.

Single variable wavelength detectors

## AZURA® UVD 2.1L

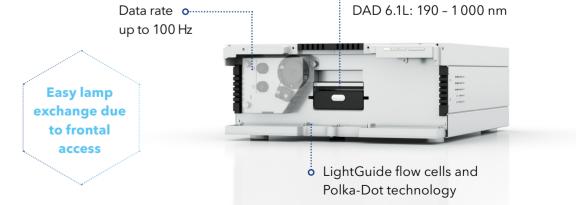
Target analytes: Molecules carrying a chromophore, all analytes in a sample that absorb at the same wavelength

Modern detectors can record data rates up to 100 Hz or even more. These high data rates are needed in very fast UHPLC. For classical HPLC, 20 or 50 Hz are typically sufficient.

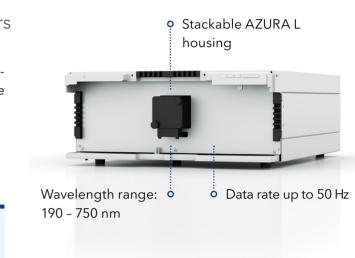
## Multiple variable wavelength detectors and diode array detectors

## AZURA® MWD 2.1L, DAD 2.1L and DAD 6.1L

Target analytes: Molecules carrying a chromophore, adsorption at different wavelengths or for method development







• Wavelength range: MWD 2.1L & DAD 2.1L: 190 - 700 nm

## Flow cell cartridges for MWD and **DAD detectors**

PressureProof Flow cells

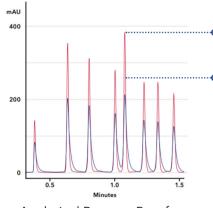
- Price attractive and robust •
- Possibility to couple a second detector or LC dimension caused • by the pressure stability up to 300 bar
- Also suited for higher flow rates up to 20 ml/min

## LightGuide Flow cells

- Total reflection technology for high sensitivity ٠
- Minimized cell volume for high resolution ٠



## Comparison of flow cells with 10 mm path length: PressureProof vs. LightGuide

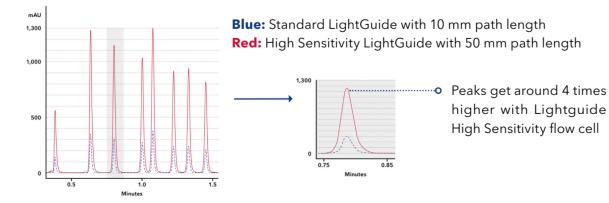


**Blue:** Analytical PressureProof **Red:** Standard LightGuide

- Higher peaks with LightGuide caused by total reflection technology
- Sharper peaks with LightGuide caused by lower cell volume

The great advantage of LightGuide flow cells and their low dispersion volume seen in UHPLC does not play a major role in classical HPLC as the complete system dispersion volume is much larger.

Comparison of LightGuide flow cells: Standard vs. High Sensitivity




## Which flow cell fits your application best?

Analysis	Typical HPLC column dimension	Main objective	Recommended flow cell
	250 x 4 mm ID / 250 x 4.6 mm ID, 5 μm	Robust method	Analytical PressureProof
		High sensitivity	High sensitivity LightGuide
		Robust method	Analytical PressureProof
HPLC Plus	150 x 3 mm ID, 3 μm	High resolution and fast runs	Standard LightGuide
		High sensitivity	High sensitivity LightGuide
UHPLC	100 x 2 mm ID, 2 μm	High resolution and fast runs	Standard Lightguide
	100 x 2 mm 12, 2 pm	High sensitivity	High sensitivity LightGuide
Micro and Nano LC	100 x 0.3 mm ID, 5 μm 50 x 0.075 mm ID, 3 μm	Lowest volume	Nano flow cell with fiber optics



## **Remote flow cells**

Separate the flow cell spatially from the detector via fiber optic cables in a distance up to 10 meters.



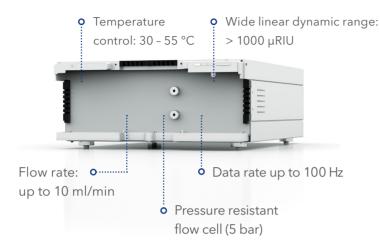
KNAUER flow cells in cartridge design are very easy exchangeable by just clicking them out without any tools.

## **Universal detectors**

#### AZURA® RID 2.1L

The AZURA RID 2.1L is a highly competitive and sensitive refractive index detector, ideal for fast and reliable routine analysis of non-UV absorbing substances. The intelligent temperature control guarantees fast baseline stabilization and stable operation.

Target analytes: Alcohols, sugars, saccharides, fatty acids and polymers



## Light Scattering Detector Sedex 85LT, Sedex 90LT and Sedex 100LT Sensitive universal detection with the possibility to run gradients



As an universal detector, an ELSD offers numerous possibilities for detecting substances that have few or no chromophores. Since the eluents are evaporated, the use of non-UV-compatible solvents poses no problems and the ELSD is gradient compatible.

Target analytes: Carbohydrates and similar compounds, detergents, ionic and non-ionics, artificial sweeteners, antioxidants, amino acids, lipids, peptides, polymers, pestizides, proteins, steroids

ELSD is a good replacement for a Charged Aerosol Detector (CAD). Just choose the right fitting nebulizer and get the best out of the ELSD for your analyte detection.

## **Special detectors**

#### **AZURA® UVD 2.1S**

The AZURA UVD 2.1S offers excellent technical specifications for routine laboratory work. With its small footprint, it is one of the smallest detectors for HPLC on the market.



#### **Fluorescence Detector RF-20A**

The fluorescence detector RF-20A provides world-class sensitivity, excellent maintainability and diverse validation / support functions. It supports a wide range of applications in the wavelength range of 200 to 650 nm from conventional analysis to high-performance analysis.

Target analytes: Fluorecent molecules like polycyclic aromatic hydrocarbon, fluorescence tagged analytes like amino acids or proteins

#### **Electrochemical Detector AZURA® ECD 2.1**

With its measurement frequency up to 100 Hz, this electrochemical detector is specially designed for super-fast highly sensitive and selective measurement of oxidizable and reducible substances in (U)HPLC. The AZURA ECD 2.1 comprises of a thermostat-controlled Faraday's cage, accommodating column and flow cell.

Target analytes: Vitamins, neurotransmitters, carbohydrates, antioxidants, antibiotics, phenols and polyphenols, bisphenol A, pesticides



nation.

## One of the smallest single variable wavelength detectors on the market





## Interface Box IFU 2.1 LAN

The KNAUER interface box IFU 2.1 LAN allows highly precise analog data acquisition of third party modules over analog and relay outputs. Example: MALS-detectors for molecular weight determi-

# Software

## **Mobile Control**

KNAUER's monitoring and control software for AZURA® devices and systems

With the hand-held Mobile Control (Chrom) option you have your AZURA devices at your fingertips. Remotely control and monitor your system and enjoy the touchscreen-optimized user interface. Choose Mobile Control as an easy-to-use and cost-effective software solution!



Mobile Control provides full access to AZURA devices. Change device settings, set operating parameters, automate device control or check the system status... Mobile Control features all functionalities of a display. Do you want more than a display without using an advanced chromatographic data system?

## **Mobile Control Chrom**

Mobile Control Chrom features data acquisition from AZURA detectors in addition to full device control.

## **OpenLAB® CDS EZChrom Edition**

OpenLAB CDS EZChrom Edition is the next generation of chromatography data systems. It provides chromatography data acquisition, processing and control of GC and LC chromatographs and is used in chromatography operations ranging from single user/single instrument to multi-user/multi-instrument laboratories.

## **ClarityChrom® CDS**

22

ClarityChrom is an easy-to-use chromatography data system for workstations. The optional GPCand Knauer FRC control modules and extensions for PDA, SST, SEC/GPC and MS allow using the software for a wide range of applications.

#### Chromeleon<sup>™</sup> 7.2 Drivers

Thermo Scientific<sup>™</sup> Dionex<sup>™</sup> Chromeleon<sup>™</sup> is one of the most wide-spread chromatography data systems. Its intuitive handling benefits laboratory workflow and the highly developed algorithms simplify data processing. It offers a broad range of third-party drivers and can be easily used with existing HPLC systems. KNAUER offers drivers for a lot of its devices.

0



## **AZURA® Analytical HPLC systems**

# ProductFeaturesAZURA Analytical<br/>UHPLC systemThis system features<br/>6.1L, a column therr<br/>with 8-variable UV r<br/>well as a Tablet PC v<br/>system with a backp<br/>the demanding nee<br/>well as the robust fitAZURA Educational<br/>systemComplete isocratic<br/>with one variable was



Complete isocratic with one variable wa for a low pulsation e Control app allows

## AZURA Analytical system for analysis of carbonyl emissions in air

HPLC up to 700 bar 10 mL pump head, 8 detection at 190-70 automated injection monitoring and con Chrom CDS for inste processing.

## AZURA GPC Cleanup system



The system features multiposition valves fractions and waste and the manual inje AZURA® Assistant A standard componer length UV detector. detector, the system to bypass the GPC of Mobile Control for s

## **AZURA** sugar system



HPLC up to 700 bar fractive index detect an injection valve, N the integrated modu data acquisition and

	Page
s a AZURA P 6.1L HPG pump, an autosampler mostat CT 2.1, a DAD 6.1L UV/VIS detector measuring channels from 190 - 1000 nm, as with AZURA Mobile Control. It is the UHPLC pressure range of 1000 bar. It perfectly fits eds of a method development system, as itness of a routine analysis machine.	24
analytical HPLC system, UV/VIS detector vavelength, pump unit with pressure sensor eluent supply, optional AZURA Mobile direct control of all integrated modules.	25
r in LPG version for quaternary gradients, 8-channel DAD detector with 3D UV/Vis 00 nm and up to 100 Hz, column thermostat, n via autosampler, Mobile Control for ntrol of the integrated modules, Clarity- trument control, data acquisition and data	26
s 15 sample loops controlled by two 16 port s. With an additional multiposition valve 15 e can be collected. All multiposition valves ection valve are integrated into a compact ASM 2.1L. Elution of separated substances/ ints is monitored by a variable single wave- c. A second assistant harbors the small m pump with a pressure sensor and a valve column or select between two columns, system control.	27
r in isocratic version, 10 mL pump head, re- ctor, column thermostat, manual injection via Mobile Control for monitoring and control of ules, ClarityChrom CDS for instrument control, d data processing.	28

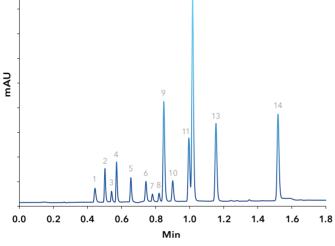
# **Polyphenol analysis** in chocolate

Determination of 14 compounds in 1.5 minutes using the AZURA® UHPLC system

UHPLC for quality control of dark chocolate

• Polyphenols and alkaloids like caffeine or theobromine





#### UHPLC system

Analytical HPG configuration with DAD detection

1 Acesulfam K; 2 Theobromine; 3 Saccharin; 4 Theophylline; 5 Caffeine; 6 Chlorogenic acid; 7 Catechin; 8 Epicatechin; 9 4-Hydroxbenzoic acid; 10 Vanillin; 11 Guaiacol; 12 Sorbic acid; 13 Methylparaben; 14 Propylparaben



Devices	Key features
AZURA Pump P 6.1L	HPG pump, 0.001-5 ml/min, sst, max. 1000 bar
AZURA Detector DAD 2.1L	Diode array detector, D <sub>2</sub> lamp, 190-700 nm, max. 100 Hz
AZURA Column Thermostat CT 2.1	Forced air column thermo- stat, 5 - 85 °C
AZURA Auto- sampler AS 6.1L	Analytical autosampler, 0.1 μl - 10 ml injection volume, cool/heat option, 108 vial positions, max. 1240 bar

## How do you explain HPLC? AZURA® Educational system

## For tomorrow's HPLC professionals

Your AZURA Educational System includes printed training material that explains several applications of HPLC. For example, the quantitative determination of caffeine and paracetamol in samples of your choice (e.g. coffee, soft drinks, medicine) is explained in detail.

In simple steps, students are introduced to basic concepts and terms used in HPLC such as calibration curve and internal standard. The easy to understand instructions guide them through the complete experiment, including setup, run and analysis.

## What is included?

Devices	Key features
HPLC system AZURA Educational System	AZURA Compact HPI flow cell (10 mm path
Sample application	Manual injection valv syringe (straight need bracket
Start-up kit AZURA	Capillaries and fitting
Accessories	Eluent tray E 2.1L set HPLC system setup
PC	Laptop with pre-insta
PC communication	Router for LAN conne
Software for controlling and recording	ClarityChrom softwa system
HPLC Column	Eurospher II 100-5 C 125 mm x 4 mm ID, m



PLC with pump P 4.1S and detector UVD 2.1S with h length, 1/16" connectors)

ve including 10 μl sample loop HPLC injection edle), 100 μl volume injection valve mounting

ngs (PEEK, 1/16")

of mobile phase bottles (2 x 1000 ml) tool kit for

------

talled Windows

nection (8 x)

are and licence for the AZURA Compact HPLC

C18 with integrated precolumn, magnetic clip to attach column

www.knauer.net/azuraanalytical 25

#### **AZURA®** Analytical HPLC

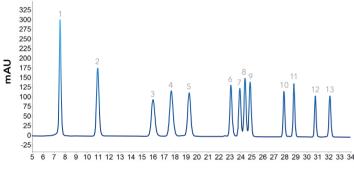
## **Analysis of carbonyl emissions** in air

In the monitoring of industrial air, the determination of carbonyl (aldehyde and ketone) emissions is crucial to prevent respiratory, pulmonological, autoimmune diseases or cancer.

#### **HPLC solution by KNAUER**

According to the analytical method described in DIN ISO 16000-3, the carbonyls must be converted to their corresponding hydrazones with 2,4-dinitrophenylhydrazine (DNPH) in order to be detected via UV detector and analyzed by reversed phase HPLC.

For method optimization DryLab® has been used and the detailed application note (VEV0078) is available on the KNAUER website: "Systematic HPLC method development and robustness evaluation of 13 carbonyl DNPH derivatives using DryLab<sup>®</sup>".



#### Min

1 Formaldehyde-DNPH; 2 Acetaldehyde-DNPH; 3 Acetone-DNPH; 4 Acroleine-DNPH; 5 Propionaldehyde-DNPH; 6 Crotonaldehyde-DNPH; 7 2-Butanone-DNPH; 8 Methacroleine-DNPH; 9 n-Bytaldehyde-DNPH; 10 Benzaldehyde-DNPH; 11 Valeraldehyde-DNPH; 12 m-Tolualdehyde-DNPH; 13 m-Tolualdehyde-DNPH

#### **System** (A46001)

HPLC Plus System with 8-channel DAD detector, LPG pump (700 bar), autosampler and column thermostat, DNPH-column

#### **Optional hardware and software**

Chromatography workstation for OpenLab/Chromeleon, Mini PC, WIN 7, 64 bit, 24" Monitor

Chromatography workstation for ClarityChrom<sup>®</sup>, Mini PC, WIN 10, 64 bit, 24" Monitor

ClarityChrom<sup>®</sup> single instrument license one time base

OpenLAB® CDS EZChrom edition workstation for one system with SMA and 4x system suitability

Chromeleon™ 7.2 driver

Optional service: Installation

This gradient HPLC system perfectly meets even sophisticated analysis demands.



## **Sample preparation** for the analysis of pesticides

Preparative system for general cleanup tasks relying on gel permeation

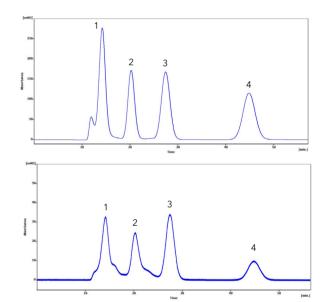
#### **GPC Cleanup system by KNAUER**

- Saves time with automated sample preparation
- Improves the reproducibility and guality of your analytes
- Fully automatically processes up to 15 samples while requiring minimal bench space
- Can be customized to fulfill individual requirements

The AZURA GPC cleanup system was selected by the Analytical Scientist for "The Innovators 2017" product.







Four pesticide standards with US EPA method 3640A and a chromatogram of spiked olive oil.

Devices	Key features
AZURA Assistant ASM 2.1L	UVD 2.1S 6 port 2 pos valve, 1/16″, sst, 300 bar P 4.1S, 10 ml, sst, 50 bar
AZURA Assistant ASM 2.1L	3 valves: 16 port 16 pos, 1/16″, sst, 50 bar
AZURA GPC tubing guide	16 sample loops (1 ml each)
Column	BioBeads SX-3

# **Sugar system** for the determination of sugar monomers

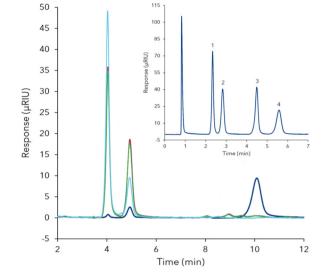
#### Honey and its substitutes

- Differentiate between natural honey and possible substitutes of food industry
- Determination of sugar monomers like fructose (1), glucose (2), sucrose (3) and maltose (4)
- Highest reproducibility in shortest time



HILIC amino phase for fast and high resoluti-

on separation of sugars.



Overlay of 12 replicates of the sugar standards and different honey and honey substitute samples.



Devices	Key features
AZURA Pump P 6.1L	LPG pump, 0.001-10 ml/min, sst, max. 700 bar
AZURA Detector RID 2.1L	Refractive index detector, max. 5 bar, max. 100 Hz
AZURA Column Thermostat CT 2.1	Forced air column thermo- stat, 5 - 85 °C, 2 °C/min
AZURA Valve V 2.1S	6 port 2 pos injection valve, 1/16″, sst, 400 bar
Vertex Plus column Eurospher II NH2	150x4 mm, 100 Å, 3 μm

# Accessories

## **AZURA Eluent Tray E 2.1L**

The eluent tray E 2.1L for AZURA devices with a capacity of 6 x 1000 ml bottles is stackable onto all AZURA devices. The inlay is removeable for cleaning. The eluent tray possesses a drainage system and a removable front that facilitates access to a capillary guide.

## AZURA Inlet Tubing Kit with solvent filter

The AZURA Tubing kit with solvent filter (stainless steel, 10  $\mu m$ ) is suitable for all analytical HPLC systems (isocratic, HPG, LPG). The filter can be used with all flow rates of the pump heads provided.

#### Safety caps

Why should I use safety caps?

- Stop the liquid flow line via stopcocks whenever no flow is delivered. Be safe from eluent loss!
- Filters and air-inlet valves prevent the eluent from evaporating and result in maximized stability of retention times due to stable eluent composition.
- Filters at the waste bottle keep the air around your AZURA system clean.







# **Technical data**

AZURA Pump P 6.1L	Low pressure gradient HPLC Plus	Low pressure gradient UHPLC	High pressure gradient HPLC Plus	High Pressure gradient UHPLC
Max. flow rate	10 ml/min	5 ml/min	10 ml/min	5 ml/min
Flow rate range	0.001 - 10 ml/min	0.001 – 5 ml/min	0.001 - 10 ml/min	0.001 - 5 ml/min
Flow rate increment	0.001 ml/min	0.001 ml/min	0.001 ml/min	0.001 ml/min
Maximum delivery pressure [psi]	10 150 psi	14 500 psi	10 150 psi	14 500 psi
Maximum delivery pressure [bar]	700 bar	1 000 bar	700 bar	1 000 bar
Maximum delivery pressure [MPa]	70 MPa	100 MPa	70 MPa	100 MPa
Pump head materials	Stainless steel	Stainless steel	Stainless steel	Stainless steel
Gradient	Low pressure gradient (quaternary)	Low pressure gradient (quaternary)	High pressure gradient (binary)	High pressure gradient (binary)
Leak management	Yes	Yes	Yes	Yes
Best working conditions	0.1 - 8.0 ml/min	0.02 - 5 ml/min	0.1 - 8.0 ml/min	0.02 - 5 ml/min
Continous working conditions	0.1 – 4.0 ml/min	0.1 – 4.0 ml/min	0.1 - 4.0 ml/min	0.1 - 4.0 ml/min

## AZURA Column Theromostat CT 2.1

Heating and cooling system	microprocessor controlled Peltier element for heating and cooling, fan supported 2-way air circulation
Temperature range	5 - 85 °C
Heating/cooling rate	2 °C/min
	± 0.2 °C
Temperature stability	± 0.1 °C
Dimensions, interior	90 x 390 x 47 mm (W x H x D)
Safety	self-check and auto-calibration at power-on, selectable turn-off temperature

AZURA Autosampler AS &	5.1L
Method	HPLC Plus
Autosampler Flow Path	Analytical
Maximum back pressure	700 bar
Vial/plate dimensions	max. plate/vial height: 47 or capmat)
Injection volume range	0.1 μl - 10 ml depending c
Sample loop	100 µl
Dispenser syringe	250 μl
Headspace pressure	built-in compressore, only with septum
Switching time inj. valve	< 100 ms
Piercing needle precision	± 0.6 mm
Sample tray cooling	none
Vial detection	missing vial/well plate dete
Needle wash	programmable: wash betw and wash between vials
Wetted materials	Tefzel® (ETFE), Glass, Te Kel-F® (PCTFE), stainless s
Injection modes	full loop filling, partial loop croliter pickup; PASA™ (pi sample aspiration)
Injection precision	RSD (Relative Standard I loop injection: <0.3%partia at injection volume>5 μl: < pickup injection at an injec μl: <1.0%
Sample carryover	< 0.05 % with needle was
Injections per vial	max. 9 injections
Injection cycle time	minimum 7 s from the sam different vials;< 60 s for> injection in all injection m μl needle wash
Analysis time	max. 9 h, 59 min, 59 s
Tray Tempering	Optional (4-40°C)

	UHPLC
	Analytical
	1240 bar
mm (incl. septa	max. plate/vial height: 47 mm (incl. septa or capmat)
on sample loop	0.1 μl - 10 ml depending on sample loop
	10 µl
	250 μl
for sample vials	built-in compressor, only for sample vials with septum
	< 100 ms
	± 0.6 mm
	none
ection by sensor	missing vial/well plate detection by sensor
ween injections	programmable: wash between injec- tions and wash between vials
eflon® (PTFE), steel, PEEK	Tefzel® (ETFE), Glass, Teflon® (PTFE), Kel-F® (PCTFE), stainless steel, PEEK
p filling and mi- ressure-assisted	full loop filling, partial loop filling and microliter pickup; PASA™ (pressure-as- sisted sample aspiration)
Deviation): full al loop injection <0.5%microliter ction volume>5	RSD (Relative Standard Deviation):full loop filling: <0.3%partial loop injection at injection volumes>5 µl: <0.5%micro- liter pickup at injections>5 µl: <1.0%
hing	< 0.05 % with needle washing
	max. 9 injections
e vial, 14 s from >100 μl sample nodes, incl. 300	minimum 7 s from the same vial, 14 s from different vials;< 60 s for>100 $\mu$ l sample injection in all injection modes, incl. 300 $\mu$ l needle wash
	max. 9 h, 59 min, 59 s
	Optional (4-40°C)

## **Technical data**

AZURA Detector	DAD 2.1L	DAD 6.1L
Detector type	Diode array detector	Diode array detector
Number of diodes	256	1024
Pixel pitch	2 nm/diode	0.8 nm/diode
Detection channels	8 (Digital)/4 (Analog)	8 (Digital)/4 (Analog)
Light source	Deuterium (D²) lamp with integrated GLP chip	High brightness deuterium (D²) lamp and halogen lamp with integrated GLP chip
Wavelength range	190 - 700 nm	190 - 1000 nm
Spectral bandwidth	<10 nm at Ha line (FWHM) /Note: digital bandwidth 1 - 32 nm	< 3.5 nm at Ha line (FWHM) /Note: digital bandwidth 1 - 32 nm
Wavelength accuracy	± 1 nm	±1nm
Noise	± 5 μAU at 254 nm	± 3.5 μAU at 254 nm
Drift	400 µAU/h at 254 nm	300 μAU/h at 254 nm
Linearity	> 2.0 AU at 274 nm	> 2.5 AU at 274 nm
Maximum data rate	100 Hz (LAN)/12.5 Hz (analog)	100 Hz (LAN)/12.5 Hz (analog)
Flow cell	Not included (see Accessories / Spare parts)	Not included (see Accessories / Spare parts)
Time constants	0.00 / 0.01 / 0.02 / 0.05 / 0.1 / 0.2 / 0.5 / 1.0 / 2.0 / 5.0 / 10.0 s	0.00 / 0.01 / 0.02 / 0.05 / 0.1 / 0.2 / 0.5 / 1.0 / 2.0 / 5.0 / 10.0 s
Integration time	Automatic	Automatic
,	••••	

AZURA Detector	MWD 2.1L	ι
Detector type	Variable multiwave- length detector	\ 
Detection channels	8 (Digital)/4 (Analog)	
Light source	Deuterium (D²) lamp with integrated GLP chip	i I
Wavelength range	190 - 700 nm	
Spectral bandwidth	< 10 nm at Ha line (FWHM) /Note: digital bandwidth 1 - 32 nm	
Wavelength accuracy	± 1 nm	-
Noise	± 5 μAU at 254 nm	= r
Drift	400 μAU/h at 254 nm	r
Linearity	> 2.0 AU at 274 nm	(
Maximum data rate	100 Hz (LAN)/12.5 Hz (analog)	(
Flow cell	Not included	1
Time constants	0.00/0.01/0.02/0.05/0.05/0.05/0.07	(
	2.0 / 5.0 / 10.0 s	
AZURA Detector	2.0 / 5.0 / 10.0 s RID 2.1L	
AZURA Detector Detector type		
_	RID 2.1L	
Detector type	RID 2.1L Refractive index detector	-
Detector type Light source Detection channels Refractive index range	RID 2.1L Refractive index detector Long-life LED 1 1.00 - 1.75 RIU	-
Detector type Light source Detection channels Refractive index range Noise	RID 2.1LRefractive index detectorLong-life LED11.00 - 1.75 RIU± 2.5 nRIU	
Detector type Light source Detection channels Refractive index range Noise Drift	RID 2.1LRefractive index detectorLong-life LED11.00 - 1.75 RIU± 2.5 nRIU200 nRIU/h	
Detector type Light source Detection channels Refractive index range Noise Drift	RID 2.1L         Refractive index detector         Long-life LED         1         1.00 - 1.75 RIU         ± 2.5 nRIU         200 nRIU/h         > 1000 μRIU	
Detector type Light source Detection channels Refractive index range Noise Drift Linearity	RID 2.1L         Refractive index detector         Long-life LED         1         1.00 - 1.75 RIU         ± 2.5 nRIU         200 nRIU/h         > 1000 μRIU         5 bar back pressure resis	 
Detector type Light source Detection channels Refractive index range Noise Drift Linearity Flow cell Maximum flow rate	RID 2.1LRefractive index detectorLong-life LED11.00 - 1.75 RIU± 2.5 nRIU200 nRIU/h> 1000 μRIU5 bar back pressure resis	taı
Detector type Light source Detection channels Refractive index range Noise Drift Linearity Flow cell Maximum flow rate	RID 2.1L         Refractive index detector         Long-life LED         1         1.00 - 1.75 RIU         ± 2.5 nRIU         200 nRIU/h         > 1000 µRIU         5 bar back pressure resis         10 ml/min (pure water)         15 µl	tai
Detector type Light source Detection channels Refractive index range Noise Drift Linearity Flow cell Maximum flow rate Flow cell volume	RID 2.1L         Refractive index detector         Long-life LED         1         1.00 - 1.75 RIU         ± 2.5 nRIU         200 nRIU/h         > 1000 µRIU         5 bar back pressure resis         10 ml/min (pure water)         15 µl         Stainless steel / fused sili	taı
Detector typeLight sourceDetection channelsRefractive index rangeNoiseDriftLinearityFlow cellMaximum flow rateFlow cell volumeWetted materials	RID 2.1L         Refractive index detector         Long-life LED         1         1.00 - 1.75 RIU         ± 2.5 nRIU         200 nRIU/h         > 1000 µRIU         5 bar back pressure resis         10 ml/min (pure water)         15 µl         Stainless steel / fused sili	taı
Detector typeLight sourceDetection channelsRefractive index rangeNoiseDriftLinearityFlow cellMaximum flow rateFlow cell volumeWetted materialsTemperature control	RID 2.1L         Refractive index detector         Long-life LED         1         1.00 - 1.75 RIU         ± 2.5 nRIU         200 nRIU/h         > 1000 µRIU         5 bar back pressure resis         10 ml/min (pure water)         15 µl         Stainless steel / fused silin	taı
Detector typeLight sourceDetection channelsRefractive index rangeNoiseDriftLinearityFlow cellMaximum flow rateFlow cell volumeWetted materialsTemperature controlTime constants	RID 2.1L         Refractive index detector         Long-life LED         1         1.00 - 1.75 RIU         ± 2.5 nRIU         200 nRIU/h         > 1000 µRIU         5 bar back pressure resis         10 ml/min (pure water)         15 µl         Stainless steel / fused silie         OFF, 30 - 55 °C (1 °C incred)	taı ca

	UVD 2.1L	UVD 2.1S					
	Variable single wave- length UV detector	Variable single wave- length UV detector					
	1	1					
	Deuterium (D <sup>2</sup> ) lamp with integrated GLP chip	Deuterium (D <sup>2</sup> ) lamp with integrated GLP chip					
	190 - 750 nm	190 - 500 nm					
••••	11 nm at Ha line (FWHM)	13 nm at Ha line (FWHM)					
••••	± 2.5 nm	± 3 nm					
	± 1.5 x 10-5 AU at 254 nm (ASTM E1657-98)	± 2.0 x 10-5AU at 254 nm (ASTM E1657-98)					
	3.0 x 10-4 AU/h at 254 nm (ASTM E1657-98)	3.0 x 10-4AU/h at 254 nm (ASTM E1657-98)					
	> 2.0 AU at 270 nm (ASTM E1657-98)	> 2.0 AU at 270 nm (ASTM E1657-98)					
	50 Hz (LAN)/20 Hz (Analog)	50 Hz (LAN)/20 Hz (Analog)/10 Hz (RS-232)					
	Not included	Not included					
	0.0 / 0.1 / 0.2 / 0.5 / 1.0 / 2.0 / 5.0 / 10.0 s	0.00 / 0.02 / 0.05 / 0.1 / 0.2 / 0.5 / 1.0 / 2.0 s					
or							
stance Flow cell included							
lica / PTFE / PEEK							
rement)							
/ 0.1 / 0.2 / 0.5 / 1.0 / 2.0 / 5.0 / 10.0 s							
alo	og)						

www.knauer.net/azuraanalytical 33

## **Science Together**





Worldwide partner in science since 1962

Based in Berlin, KNAUER is a medium-sized, owner-managed company that has been serving the sciences since 1962. We develop and manufacture scientific instruments of superior quality for liquid chromatography. The range includes sys-

tems and components for analytical HPLC / UHPLC, preparative HPLC, fast protein liquid chromatography (FPLC), multi-column chromatography / simulated moving bed (SMB), and osmometry.

Independent and family owned

902

The founder Dr. Herbert Knauer and his wife owner of the company since 2000. Several Roswitha are still active as advisers in the company to this day. The couple's daughter, Alexandra Knauer, has been managing director and KNAUER a "leading employer".



awards for outstanding products and innovations as well as entrepreneurial excellence make

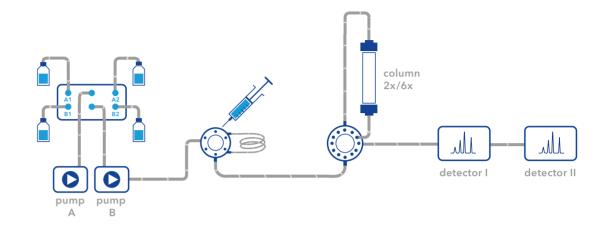
## We separate molecules and unite people.

www.knauer.net

## **System configurator** HPLC/UHPLC by KNAUER

#### MAKE YOUR PRESELECTION

		🗌 Bio-Inert
(SST, max. 1000 bar)	(SST, max. 700 bar)	(metal-free



ELUENT SELECTION & DELIVERY	SAMPLE INJECTION	COLU THER					
5 ml/min binary gradient pump P 6.1L	Manual injection valve	□ 2 c					
(UHPLC)	Autosampler AS 6.1L	□ 6 c					
<ul> <li>5 ml/min quaternary gradient pump P 6.1L (UHPLC)</li> </ul>	Autosampler AS 6.1L cool/heat	□ Co					
10 ml/min binary gradient pump P 6.1L		□ Co					
10 ml/min quaternary pump P 6.1L		□ Elu 0.1					
willer 6.1L <b>x</b> solvent selection valve (6 further inlets)		□ Elu 0.1					
ACCESSORIES							
□ 0.1 mm tubing	□ 0.18 mm tubing	🗆 PE					
FLOW CELLS FOR UV-DETECTOR							
<ul> <li>10 mm/10 μl</li> <li>Pressure proof</li> </ul>	□ 10 mm/2 µl LightGuide®	□ 50 Lig					
SOFTWARE							
□ ClarityChrom®	□ OpenLAB®	🗆 Ch					
COMMON APPLICATION	S						
□ Reversed phase	Normal phase	🗆 otł					

#### free, max. 400 bar)

#### JMN SELECTION & DETECTION RMOSTAT

columns		UV/VIS single wavelength		DAD 2.1L
columns	_	0 0		DAD 6.1L
olumn thermostat	Ш	UV/VIS multiple wavelength		Fluorescence Detector RF-20 A
olumn kit HPLC		Conductivity	_	
olumn kit UHPLC		рН		Fluorescence Detector RF-20 Axs
luent preheater 1 mm ID UHPLC		Refractive index		ECD 2.1
		Light Scattering		
luent preheater 18 mm ID HPLC		A/D-converter (integration of further detectors)		
EEK tubing		<b>x</b> Back pressure regulator		Workstation (Windows)
0 mm/6 µl ghtGuide®		3 mm/2 μl (up to 100 ml/min) Pressure proof		
hromeleon™		Mobile Control		
ther		System Qualification		

## Analytical HPLC

Multi-Column Chromatography, SMB

## Preparative HPLC

## Osmometry

Dosing, Metering, Pumping

Detection

**FPLC** 

Technical data or prices are subject to change without notice. Prices may vary by country and do not include taxes, customs duties or delivery.

Distributed by:

All trademarks are the property of their respective owners. Our general terms and conditions apply: www.knauer.net/terms

#### **KNAUER**

Wissenschaftliche Geräte GmbH Hegauer Weg 38 14163 Berlin, Germany



+49 30 809727-0 +49 30 8015010 (Fax) info@knauer.net www.knauer.net

